


Presents:

Atlanta Industrial Market Overview Third Quarter 2020

The Atlanta Distribution Market





The Atlanta Industrial Market



> PinPointsm Technology

Custom designedInventory every quarter

10 Regions

(distribution & service)

- > 785 million sq. ft.
- > 14,741 buildings
- 25,464 businesses

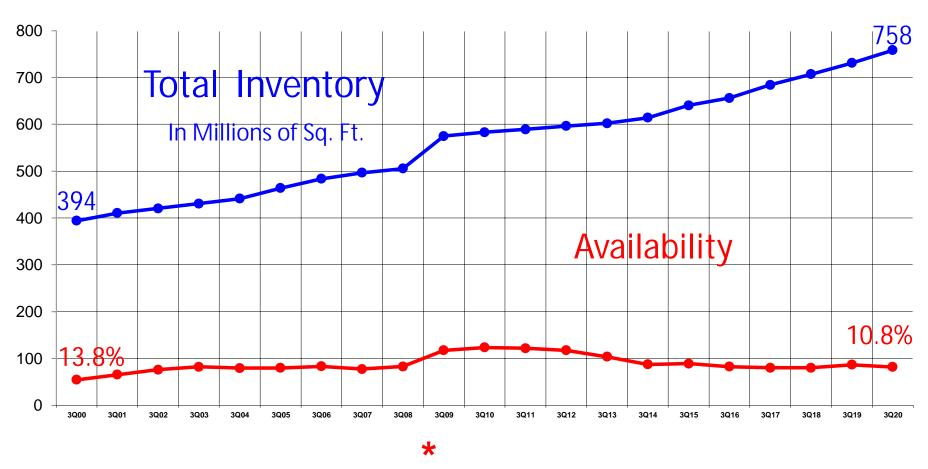


Source data compiled from PinPointsm, a proprietary database owned by King Industrial Realty, Inc. Every effort has been made to provide accurate information, but no liability is assumed for errors and omissions.

Distribution Inventory



2000-2020

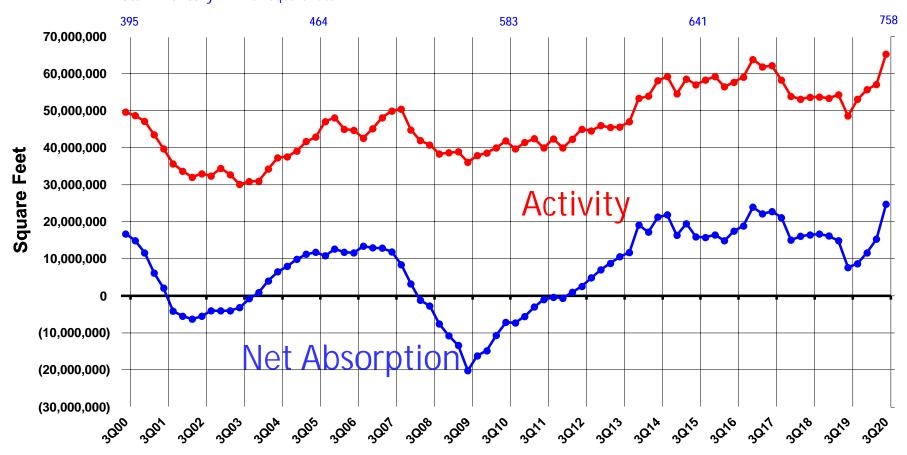


^{*} Analysis expanded to include 8 additional counties.

Absorption & Activity 2000-2020



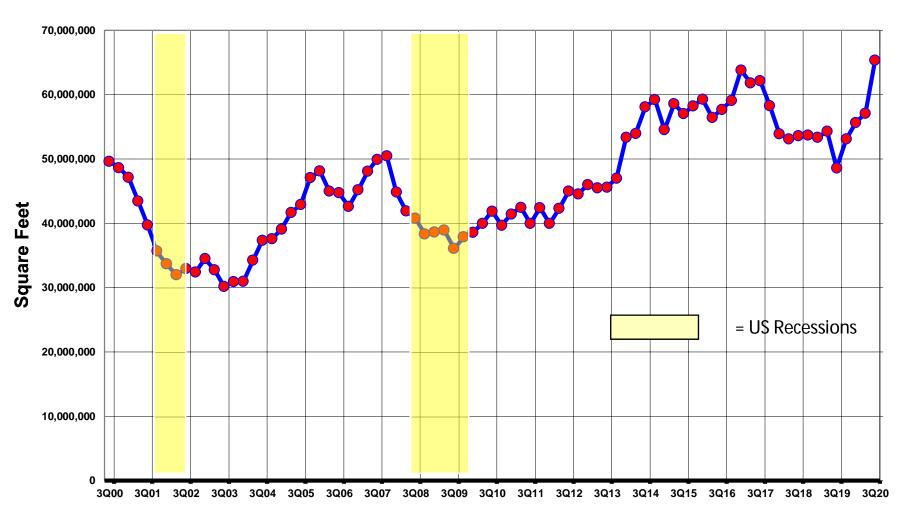
Total Inventory - Million Square Feet



Numbers represent four rolling quarters.

Activity 2000-2020



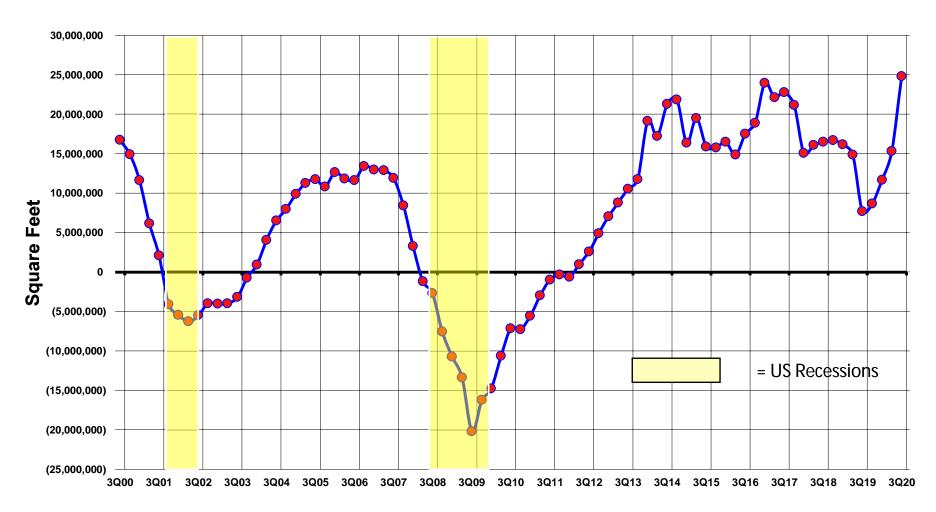


Numbers represent four rolling quarters.

Absorption

2000-2020



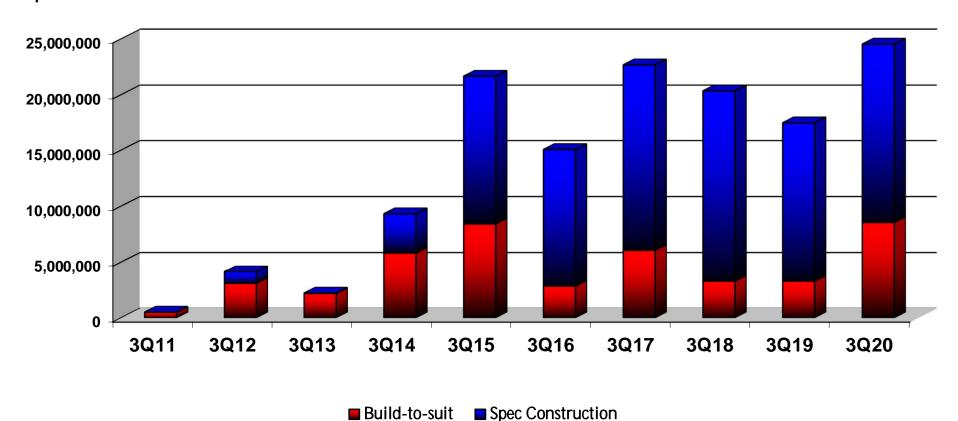


Numbers represent four rolling quarters.

New Construction 2011-2020



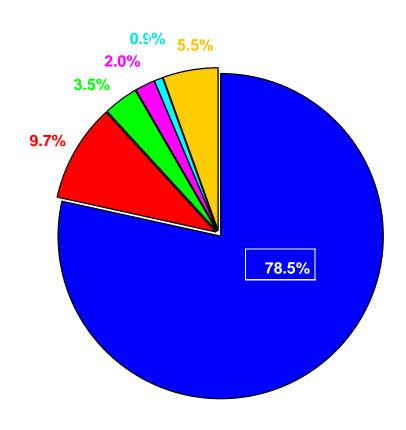
Square Feet



Numbers represent four rolling quarters.

Deals Completed





■ Under 19,999 SF

1,839 **Deals**

■20,000-39,999 SF

228 Deals

■40,000-59,999 SF

81 Deals

■60,000-79,999 SF

47 Deals

■80,000-99,999 SF

20 Deals

□ 100,000 & up

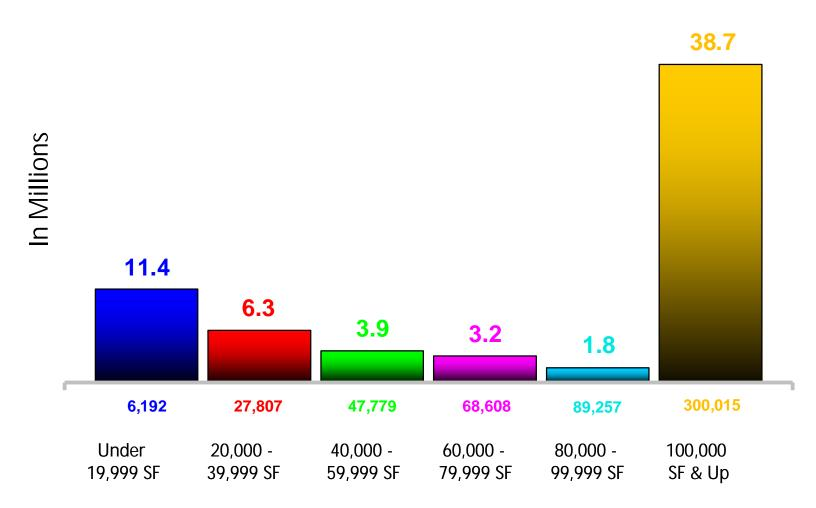
129 Deals

TOTAL # of DEALS: 2344

Numbers represent four rolling quarters as of 3Q2020.

Square Feet Leased

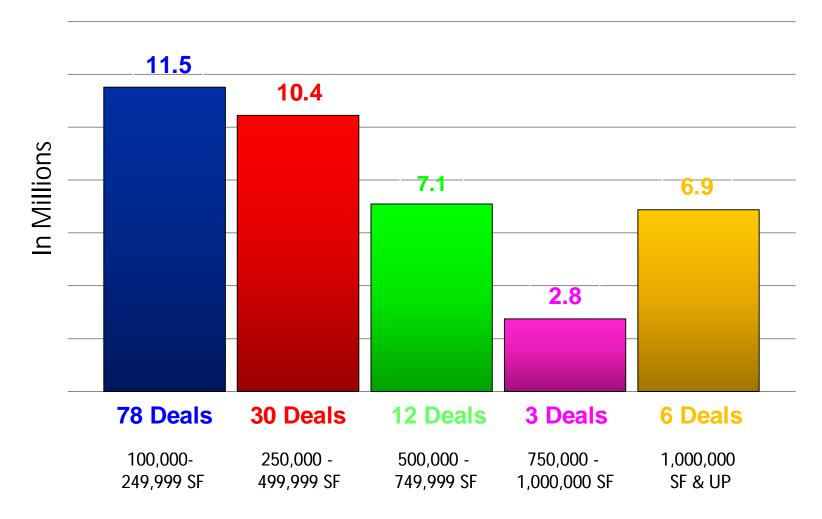




Numbers represent four rolling quarters as of 3Q2020.

Square Feet Leased 100,000 +

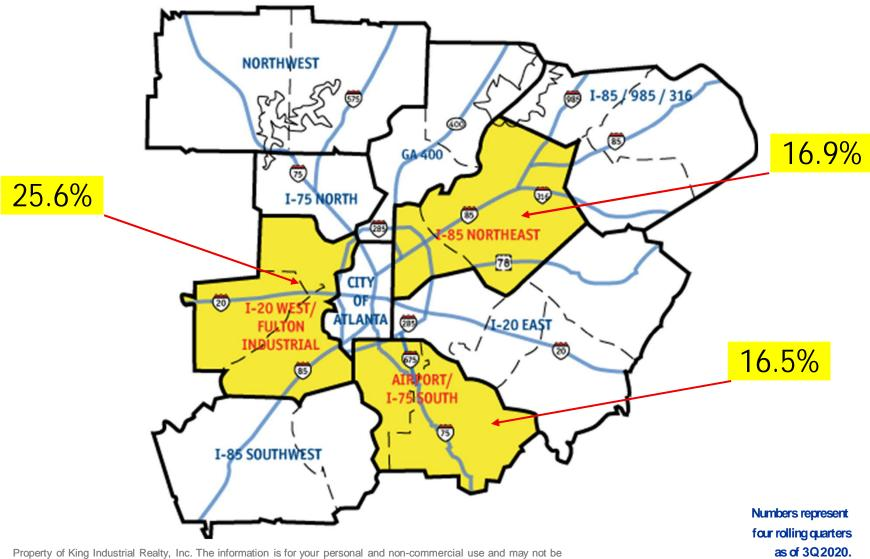




Numbers represent four rolling quarters as of 3Q2020.

Distribution Hot Markets 2020 Activity

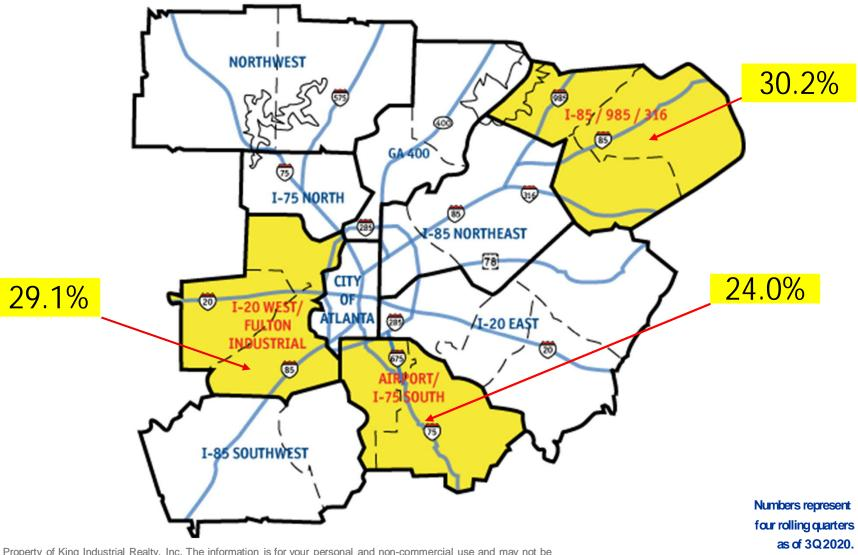




duplicated, modified, distributed or published without prior consent of King Industrial Realty, Inc.

Distribution Hot Markets 2020 Net Absorption





Conclusion



Let the GHOUL Times Roll!

- 65.3 million sf of activity (4 rolling quarters), up from the 48.6 million sf reported in 3Q19
- 24.8 million sf of net absorption (4 rolling quarters) up 17.1 million sf reported in 3Q19
- The 3rd quarter of 2020 saw 18.3 million sf of activity & 8.8 million sf of positive net absorption
- 24.5 million sf of new construction (4 rolling quarters) 65% Spec, 35% BTS
- Availability rate fell from 11.2 last quarter to 10.8% this quarter
- Available Sublease space fell to 7% this quarter from 15% seen last quarter
 - US jobs created during the 2nd quarter totaled 3.86M (1.8M July, 1.4M Aug & 661K in Sept)
- Unemployment rates Atlanta 6.3% ♥, Georgia 5.6% ♥ (ranked 8th), US 7.9% ♥ fell from 10% in May and 14% in April (% as of August for Atlanta & GA and Sept for US from the Bureau of Labor Statistics)
- US Manufacturing index: 43.1 May, 52.6 June, 54.2 July, 56.0 Aug, 55.4 Sept -

Contact Information



Please Contact: Sim Doughtie, CCIM, SIOR, MCR, SLCR

President

Direct / Fax: 404-942-2002

Mobile: 404-281-9487

SDoughtie@KingIndustrial.com

King Industrial Realty / CORFAC International

Industrial, Commercial & Investment www.kingindustrial.com

Our convenient locations:

Atlanta Office 1920 Monroe Drive Atlanta, GA 30324 Tel / Fax: 404-942-2000 Loganville Office 7718-B Hampton Place Loganville, GA 30052 Tel / Fax: 404-942-2000 McDonough Office 12 North Zack Hinton Parkway Suite 300D McDonough, GA 30253 Northwest Office 3375 Chastain Gardens Dr. Suite 140 Kennesaw, GA 30144 Tel / Fax: 404-942-2000 Southwest Atlanta
Office
210 The Bluffs
Suite B
Austell, GA 30168
Tel / Fax: 404-942-2000

" We Build Relationships... Industrial Strength."